Cost-per-Print Methodology:

Cost-per-Print of four test documents

[°] Determine Ink/Toner Cartridge Yields – the average number of prints-per-cartridge for each cartridge

- Test files printed continuously, HP-supplied and SpencerLab Printer Test Suite
 - Black Text, *Dignissimas2*
 - Mixed Text & Graphics, Erolm Msupi
 - News Letter, SpencerLab LC Newsletter
 - PowerPoint Slide, SpencerLab Boise 5a
- Cartridges judged to be at "end-of-life" at the earlier of an 'Ink/Toner Out' signal on the control panel or when test prints show visible defects attributable to ink supply
 - HP BIJ 1000: 'Ink Out' signal provided on printer control panel
 - Samsung ML-1740: 'Toner Out' signal *not* available on printer; in accordance with the ISO 19752, "end-of-life" occurs at the first visible defect following two iterations of toner redistribution per Samsung user manual
- · Testing is repeated over multiple cartridges to assure consistency

° Calculate ink/toner component cost-per-print

• Divide each cartridge cost by the corresponding cartridge yield (average prints-per-cartridge)

° Calculate other user-replaceable component pro-rata costs

- HP BIJ 1000 contains user-replaceable printheads; therefore, include printhead cost in total Cost-per-Print
- Although Samsung ML-1740 manual lists fuser unit, paper feeding roller, transfer roller, and pick-up roller as replaceable parts with average yields of 60,000 pages, Samsung "strongly recommends that items be installed by trained service personnel" and replaceable components are not readily available for typical user purchase; therefore, do not include in total Cost-per-Print

www.spencerlab.com

° Sum these component costs to obtain total Cost-per-Print for the test document



Methodology... (con't)

HP Business Inkjet 1000 vs. Samsung ML-1740 monolaser

° Print Modes: default on Plain paper

° Test Document Coverage Estimates

- Ink Coverage: the sum of the parts of the total page covered by each primary Cyan, Magenta, Yellow, Black
 - Ink coverage varies considerably with each individual printer and mode SWOP coverage is indicated for reference
- Page Coverage: the part of the total page covered by any color (color can include multiple primaries)

SWOP Coverages	Page	cyan	magenta	yellow	black	Ink/Toner
Black Text	4.1%				4.1%	4.1%
Mixed Text & Graphics	9.6%	3.3%	2.4%	0.3%	8.3%	14.3%
News Letter	12.3%	4.5%	4.1%	2.9%	9.8%	21.3%
PowerPoint Slide	14.1%	10.1%	10.5%	7.7%	3.9%	32.2%

°Cartridge and Printhead Prices

Component Costs		cyan	magenta	yellow	black
HP	Ink	€32.66	€32.66	€32.66	€36.28
BIJ 1000	Printhead	€34.84	€34.84	€34.84	€34.84
Samsung ML-1740					€90.04

Euro prices (excluding MwSt.) as of 03/07/05 per Current Analysis


•Independent testing by SpencerLab Digital Color Laboratory was sponsored by Hewlett-Packard Company



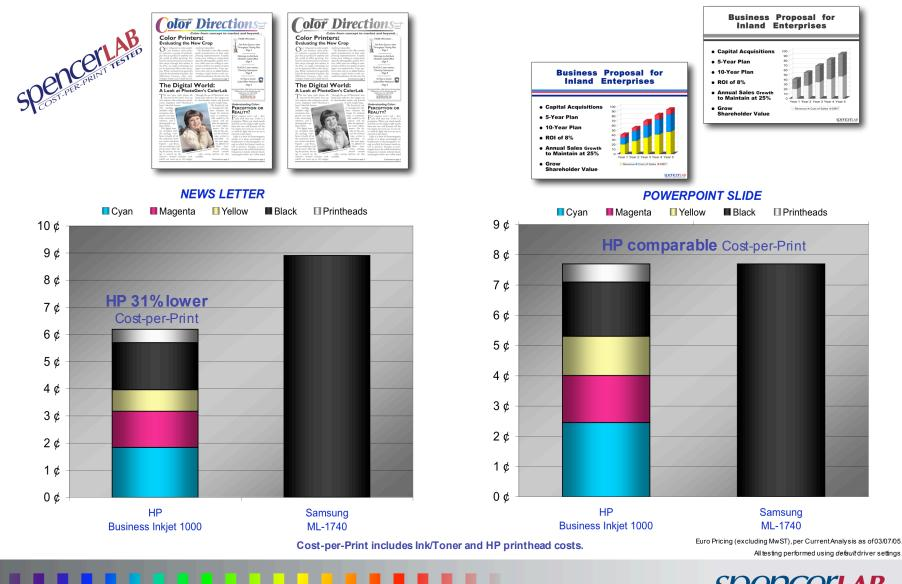
HP Business Inkjet 1000 vs. Cost-per-Print: Euro cents -



www.spencerlab.com

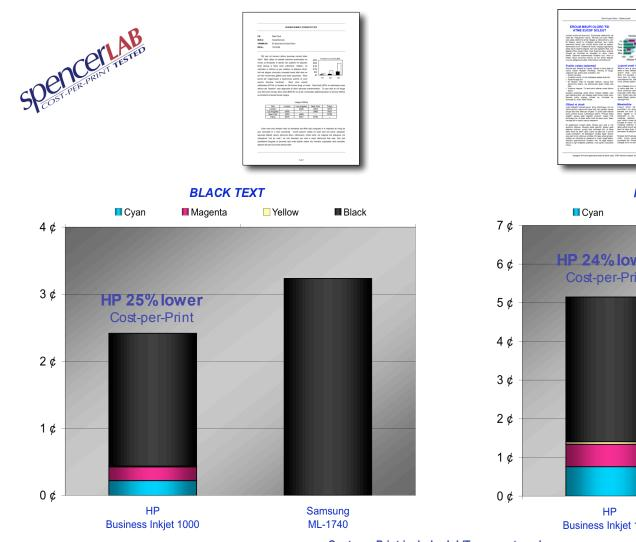



Cost-per-Print: *Euro cents* – HP Business Inkjet 1000 vs. Samsung ML-1740 monolaser



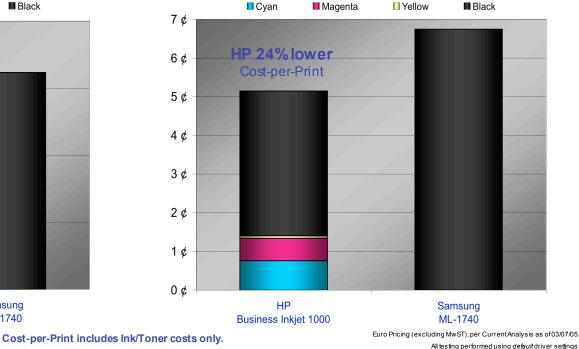


HP Business Inkjet 1000 vs. Cost-per-Print: Euro cents -Samsung ML-1740 monolaser



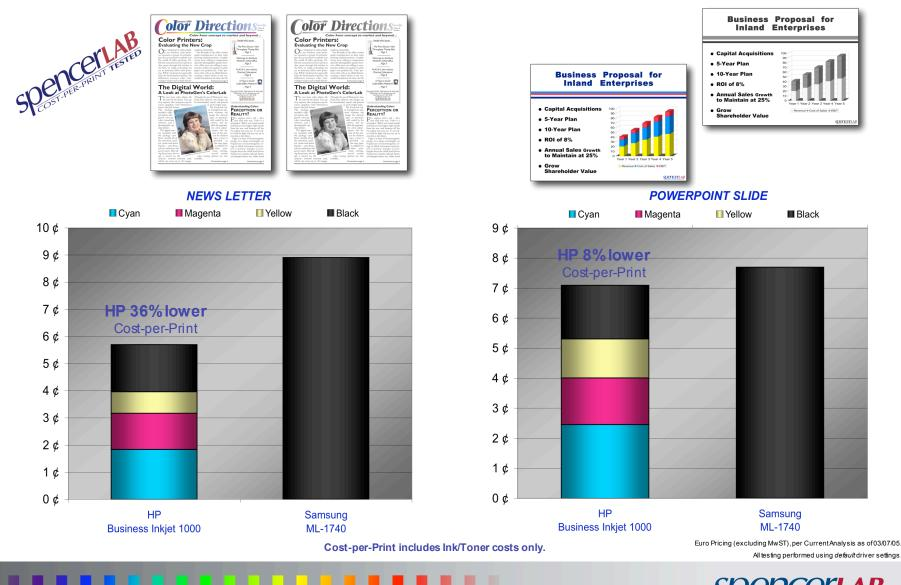


MIXED TEXT & GRAPHICS





Cost-per-Print: *Euro cents* – HP Business Inkjet 1000 vs. Samsung ML-1740 monolaser



Spencerlab Digital COLOR LABORATORY